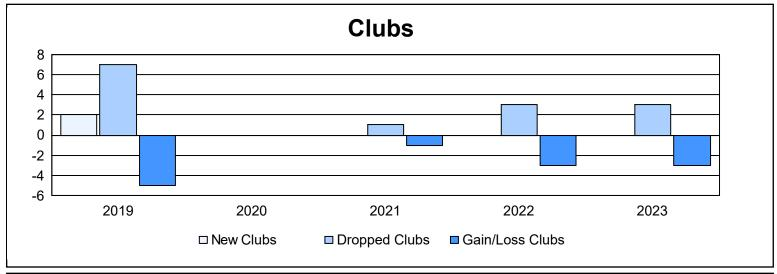
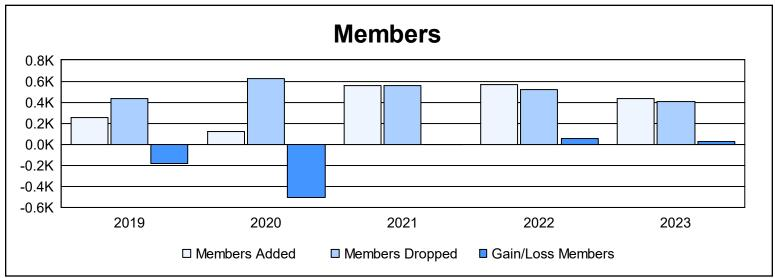
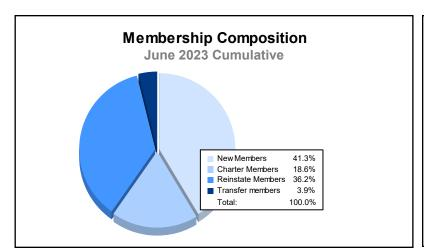
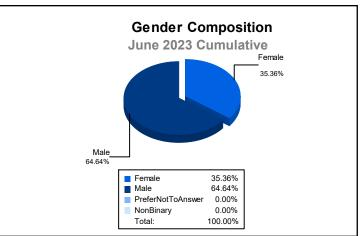
District 391 As of June 2023 Cumulative

Year	New Clubs	Dropped Clubs	Gain/ Loss Clubs	New Members	Charter Members	Reinstate Members	Transfer Members	Total Member Added	Total Members Dropped	Gain/ Loss Members
2018-2019	2	7	-5	73	129	44	5	251	431	-180
2019-2020	0	0	0	31	46	25	14	116	620	-504
2020-2021	0	1	-1	230	192	123	12	557	562	-5
2021-2022	0	3	-3	163	179	204	25	571	515	56
2022-2023	0	3	-3	178	80	156	17	431	408	23
Average	0	3	-2	135	125	110	15	385	507	-122









MBR0065 Page 2 of 2 5/10/2024 0:28:01PM